

LOCATION DESCRIPTION

This piece of land sits between Salina and Locust Grove. It is located across from Lake Hudson, making it convenient for lake users.

PROPERTY HIGHLIGHTS

- +/- 2.2 Acres
- Quick access to Pryor
- No Zoning Restrictions
- 20 Minutes from Mid-America Industrial Park that employs over 4,000 people. It also contains over 80 companies including Google

PROPERTY FEATURES

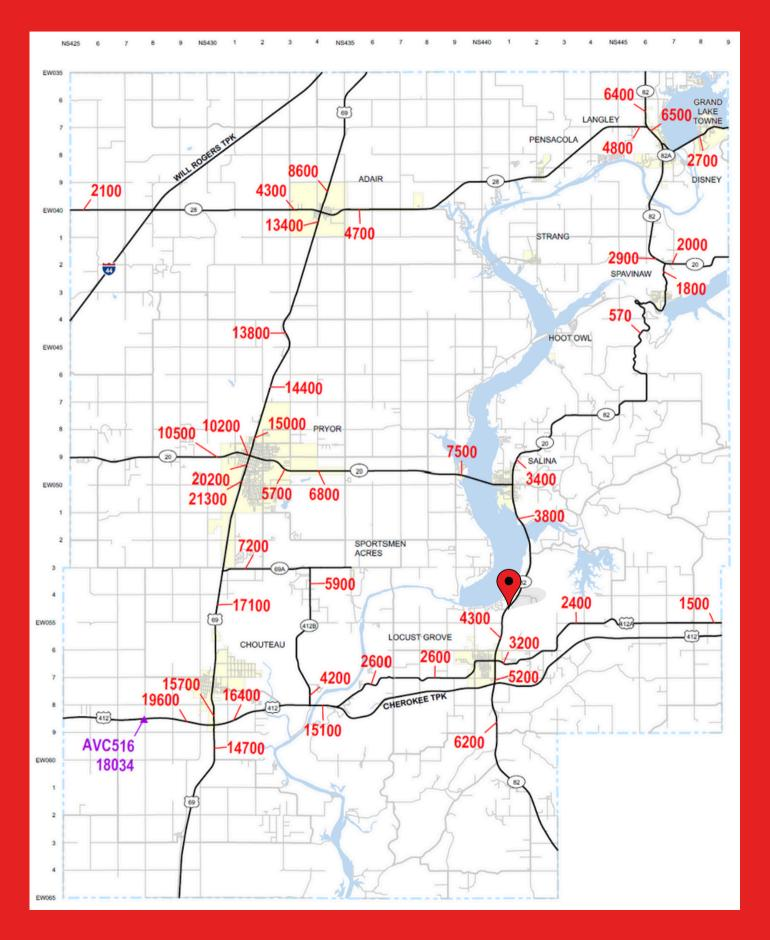
- Location to develop or build rv park, hotel, or retail storage
- Located right on Highway 82
- *10 enclosed storage units
- *12 covered storage units
- * Potential income producing

Quick access to HWY 82 and U.S. HWY 412

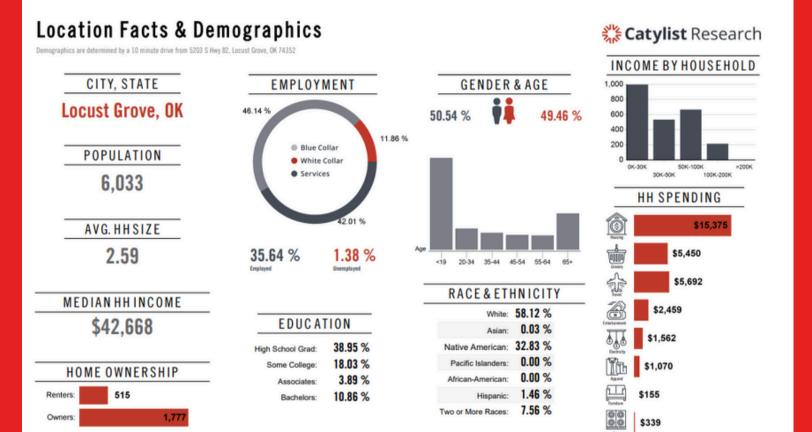
Cameron Greer 918-527-3674 Cam@Danielsgreer.com

CONTACT US NOW

Mayes County Traffic Count



Location Demographics

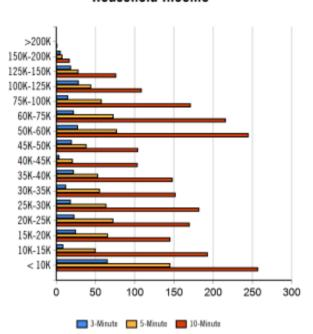


Labor and Income Demographics

Labor & Income

	Agriculture	Mining	Construction	Manufacturing	Wholesale	Retail	Transportaion	Information	Professional	Utility	Hospitality	Pub-Admin	Other
3-Minute	3	0	28	40	2	45	32	0	10	50	41	10	7
5-Minute	9	5	69	99	15	114	65	2	32	175	87	25	34
10- Minute	28	30	188	383	59	228	173	20	98	515	204	57	99

Household Income



Radius	Median Household Income
3-Minute	\$40,151.50
10-Minute	\$42,667.86
5-Minute	\$42,854.63

Radius	Average Household Income
3-Minute	\$46,632.50
5-Minute	\$47,444.25
10-Minute	\$48,146.36

Radius	Aggregate Household Income
3-Minute	\$15,228,030.32
5-Minute	\$36,913,309.99
10-Minute	\$103,796,134.01

Education

	3-Minute	5-Minute	10-Minute	
Pap > 25	456	1,250	3,488	
High School Grad	178	480	1,359	
Some College	73	212	629	
Associates	12	46	136	
Bachelors	31	86	237	
Masters	9	23	70	
Prof. Degree	8	10	17	
Doctorate	1	2	2	

Tapestry

	3-Minut	e	5-Minu	te	10-Minute
Vacant Ready For Rent	56	%	32	%	48 %
Teen's	45	%	30	%	45 %
Expensive Homes	0	%	0	%	2 %
Mobile Homes	158	%	84	%	144 %
New Homes	37	%	22	%	37 %
New Households	40	%	24	%	35 %
Military Households	6	%	5	%	3 %
Households with 4+ Cars	43	%	26	%	46 %
Public Transportation Users	0	%	0	%	2 %
Young Wealthy Households	0	%	0	%	0 %

This Tapestry information compares this selected market against the average. If a tapestry is over 100% it is above average for that statistic. If a tapestry is under 100% it is below average.





